

Decision Point I Requirements

April 2024 IPS

Megha Tiwari, Sr. Engineer, Interconnection Projects

www.pjm.com | Public PJM©2024



Decision Point I



- During Phase I, and at least 30 days prior to initiating Decision Point I of the Cycle, PJM will notify Project Developer:
 - i. With an estimated start date for Decision Point I
 - ii. If the project meets the acceleration criteria*
- Decision Point I starts right after the conclusion of Phase I and closes 30 calendar days later
- Before the close of Decision Point I, Project Developer can choose to stay in the cycle by providing and meeting DP#1 requirements. Those that do not meet the requirements or elect to withdrawn will have their New Service Request terminated and withdrawn
- At Decision Point I, Projects that meet the acceleration criteria and off ramp requirements will proceed to Final Agreement Negotiation Phase
- At Decision Point I, Project Developers can make certain modifications to their Projects

Note*: PJM is finalizing the timing for notifying potential accelerated projects prior to the beginning Decision Point I

www.pjm.com | Public 2 PJM©2024

Decision Point I

SUBMITTALS REQUIRED

Readiness Deposit No. 2

 10% of cost allocation for required Network Upgrade from Phase I study results minus RD#1

Note: Network Upgrade includes reliability driven network upgrades plus Physical Interconnection i.e. Stand Alone Network Upgrade, and remote end work(Transmission Owner Interconnection Facilities are not part of the Readiness Deposit calculation)

- Readiness Deposit No. 2 must be provided through a letter of credit or a wire transfer
- Draft letter of credit must be received for review by PJM at least 10 Business Days prior to closing of Decision Point I
- LoC and wire must specify the corresponding reference number or PJM will not review or process the application. For TC1, it is the Project Identifier (Queue) number

Site Control

- Site Control evidence for an additional one-year term beginning from last day of the relevant Cycle, Phase I.
 - i. 100% Site Control evidence for Generating Facility, including the location of the high side voltage of the main power transformer (s)
 - 50% Site Control evidence for Interconnection Facilities to the Point of Interconnection
 - 50% Site Control evidence for Interconnection Switchyard Facilities (if applicable)
- Site Control evidence for Generating Facility must be identical to what was submitted at the readiness window
- Site Control review spreadsheet to ensure Site Control submissions are complete

Permitting

- Air and water, if applicable
- State Level (non-FERC jurisdictional)*
 - Evidence of participation in state interconnection process with appropriate entity
- Data Submissions for Phase II



Decision Point I - Modifications

MFO/CIR

Projects may reduce MFO and/or CIR values, up to 100%

POI

- 1. POI can only be moved along the same segment of transmission line, as defined by the two electrical nodes located on the line as modeled in base case
- 2. POI can be moved to a different breaker position within the same substation, subject to TO's approval

NOTE:POI changes along the same line will require updated site plan, Site Control for additional land if POI is outside the boundaries of previous Site Control, evidence of easement between non-contiguous parcels and the Site Control evidence and Site Plan must meet all Decision Point 1 requirements

Fuel Changes

No modification permitted, except for projects that involve multiple fuel types; removal of fuel type through these reduction rules will not constitute a fuel type change

Generating Facility or Merchant Facility Site Changes

Project Developer may specify a change to the project Site at Decision Point I:

- 1. Only if Project satisfied the Site Control requirements for both initial site proposed and the newly proposed site
- 2. Initial and the proposed new site are adjacent parcels

Note: If added site is not physically adjacent, Tariff requirement of the "proposed site are adjacent parcels" can be met via showing 100% of the easement between the parcels

Equipment Changes

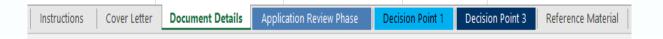
Modification to interconnection request for updated equipment data is permitted. Project shall submit machine modeling data as per PJM Manuals and Dynamic Modeling Guidelines



Site Control Review Spreadsheet

SITE CONTROL REVIEW SPREADSHEET

- Site Control Review spreadsheet is now live
- Accessed via <u>link in QueuePoint banner</u>
- Required to be submitted with all site control submission for TC1-DP1 projects, as well as for all cycles moving forward
- For Decision Point 1, Transition Cycle #1
 projects must complete the "Document Details"
 and "Decision Point 1" tabs



- Standardize format of submissions
- Increase the efficiency of site control review(s)
- Reduce the number of emails/other forms of communication regarding questions on site control
- Provide a check for developers to ensure site control submissions are complete
- DOES NOT guarantee that projects are free of deficiencies.

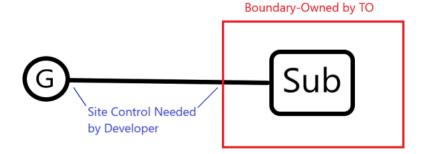


As presented at fall 2021 IPRTF as part of solutions package

Exclusion 1:

Generator Lead Lines:

 Land must be acquired only up to the boundary owned by the Transmission Owner.



Site Control DP1 Clarification

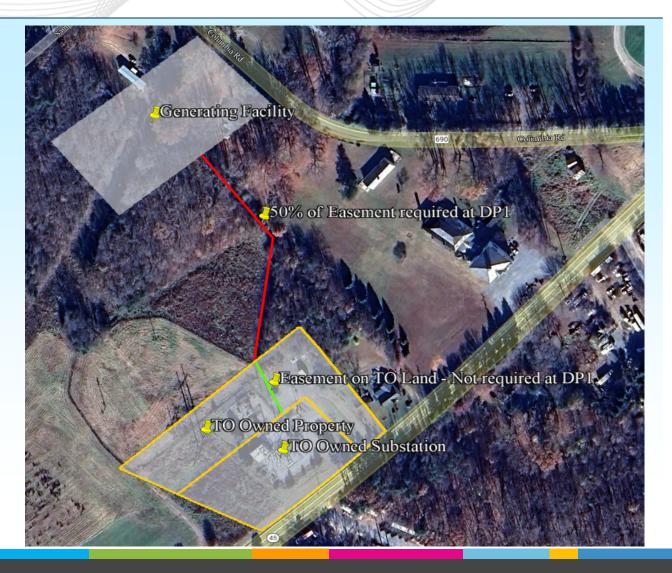
- Any portion of the generator lead line that needs easement across TO property to reach TO owned substation would not need to be provided at DP1.
 - Perpendicular crossing to TO right of way also not required at DP1
- 100% of easement evidence including TO easement would need to be shown at DP3
 - If 100% evidence not shown at DP3, the Project Developer must provide evidence acceptable to PJM demonstrating that Project Developer is in negotiations with the Transmission Owner to meet the Site Control requirements. If PJM determines that evidence is acceptable, then PJM will add a condition precedent to the final IA that within 180 days 100% Site Control will be acquired

www.pjm.com | Public PJM©2024



Site Control DP1 Clarification

- Required 50% easement is from edge of generating facility to edge of TO owned property (Red line)
- Do not need to show evidence of easement on TO property (Green line)





Decision Point I – Deficiency Review Phase

DEFICIENCY REVIEW PHASE

- PJM will exercise Reasonable Efforts to inform Project Developer or Eligible Customer of deficiencies within
 10 Business Days after the close of Decision Point I
- Project Developer or Eligible Customer then has five Business Days to respond to PJM's deficiency determination
- PJM then will exercise Reasonable Efforts to review Project Developer's or Eligible Customer's response within
 10 Business Days, and then will either terminate and withdraw the New Service Request, or include the New Service Request in Phase II, or proceed to a final interconnection-related agreement for accelerated projects that meet the criteria
- PJM's review of the above required elements may run coextensively with Phase II

Begins after all elements have been submitted for accelerated and non-accelerated projects

PROJECT WITHDRAWAL

- Projects get withdrawn from the Cycle
- PJM initiates the process to refund Readiness and Study Deposits as discussed below

READINESS AND STUDY DEPOSIT REFUND

- Readiness Deposit No. 1 is not at risk prior to the close to Decision Point I, and 100% at risk after close of Decision Point I (TC1 projects only)
- Readiness Deposit No. 2 is 100 % at risk after close of Decision Point
- At the conclusion of Decision Point I, 90% of the Study Deposit will be refunded, less any actual costs



Presenter:

Megha Tiwari, Sr. Engineer, Interconnection Projects

Megha.Tiwari@pjm.com



Member Hotline

(610) 666 - 8980

(866) 400 - 8980

custsvc@pjm.com



Appendix

www.pjm.com | Public PJM©2024



Decision Point I – Acceleration

SUBMITTAL REQUIRED

- Non-FERC Jurisdictional Projects
 - Evidence of a fully executed IA with the applicable entity

Note: Non-FERC jurisdictional projects that do not have fully executed IA will remain in the cycle

- Written Notification To Proceed to a Final Agreement
- Agreement and Permits*
 - Fuel and water agreement (if necessary)
 and control ROW for the interconnections
 - Local, county and state
 - Signed MOU
- Transmission Interconnection Requests
 - Submitted and maintained a valid interconnection request with adjacent control areas

Site Control*

Only requests that have no cost allocation for Network Upgrades and do not require further studies are eligible for acceleration

FERC Jurisdictional Projects/Non-FERC Jurisdictional Projects With Fully Executed IA	Non-FERC Jurisdictional Projects That Have Not Secured a Fully Executed IA
Must Provide These Elements Before Closing Of	
Decision Point I	Decision Point III
SECURITY CALCULATED BASED UPON:	
Network Upgrade cost allocated pursuant to Phase I SIS results	Network Upgrade cost allocated pursuant to the relevant Phase, Phase I SIS results
SITE CONTROL*	
100% site control for Generating Facility, Interconnection Facilities and Interconnection Switchyard	100% Site Control for Generating Facility, Interconnection Facilities and Interconnection Switchyard
TERM	
One-year term from the last day of Phase I	Begins from the last day of the relevant Phase, Phase I and extends through full execution of an IA + one-year beyond the full execution of an IA

Note*: Exceptions for Site Control and Permits/Agreements

- > 180-day condition in the interconnection-related service agreement, if all Site Control requirements are not met
- If fuel and water agreements, MOU, and permits requirements are not met, they can be addressed though a milestone in the applicable interconnection-related service agreement



Tariff and Manual References

Decision Point I:

- TC1– Tariff, Part VII, Subpart D, section 309
- PJM Manual 14H: Section 4.4

Site Control:

- TC1– Tariff, Part VII, Subpart A, section 302
- PJM Manual 14H: Section 7

Study Deposits and Readiness Deposits:

- TC1: Tariff, Part VII, Subpart A, section 301
- PJM Manual 14H: Section 6