

PJM.com Roadmap

As of June 16, 2020
Tawnya Luna
Lead User Experience Strategist
Corporate Communications



- Added screenshots of PJM.com header updates
- Project Status & Cost Allocation
 - XML & XLS data additions went live June 2
 - 2 items postponed
 - Web page date filtering
 - XLS column width increase
 - Additional feedback added



Impact Details - PJM.com

Product - Action Required	Deadline	Who May Be Affected
Secure Area Expiration – click the Renew button on the secure area page to renew your access	Access expires within 17 days of receiving email	Any users with access to secure areas on pjm.com
New Dispatch Rates page on PJM.com – begin using the new page	June 25 ~5-7:00 p.m.	Users who bookmarked the Dispatch Rates pages or scrape the page









Impact Details - PJM.com

Product - Action Required	Deadline	Who May Be Affected
RTEP Upgrades & Status Section Retirement – update systems that utilize XML	June 30, 2020 ~5-6:00 p.m.	Any users who bookmarked the pages in the RTEP Upgrades & Status section or pull data via XML from these pages
Operational Data & Dispatch Rates Pages Retirement – update systems that scrape page	July 31, 2020	Any users who bookmarked the Operational Data & Dispatch Rates pages or scrape these pages









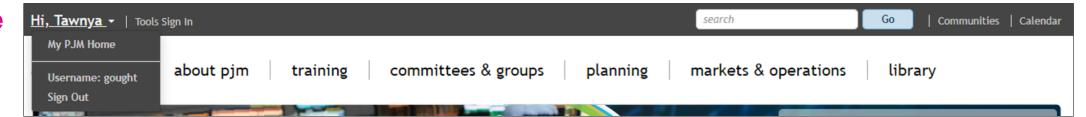
2020 Roadmap for PJM.com

	Jan	Feb	Mar	Apr	May	Jun	Jul	Aug	Sep	Oct	Nov	Dec
Home Page Phase 2 (SSO)									Producti	on		
Secure Area Expiration							Produc	tion				
RTEP Upgrades & Status Section Retirement						Proc	luction: Ju	ne 30				
Operational Data & Dispatch Rates Pages Notice & Retirement	F	Production:	: Feb. 28				Production	n: July 31				
Dispatch Rates Page						Pro	oduction:	July 22				

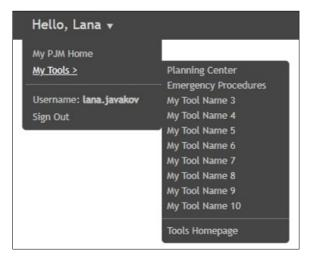


- Go live expected by end of Q3 2020
- Improved sign in from PJM.com to tools

Before



After





- The period of access to a secure area will be determined based on if the user account is with a member or non-member company.
- Expiration will be enabled for each secure area over the next several months.
- Users will be notified in advance if their access will expire

Area	Action Required
Secure areas requiring CEII authorization	Use the renew option to keep access



Project Status & Cost Allocation Page

- Beta went live November 1, 2019
- RTEP Upgrades & Status Section to be retired June 30

Beta includes:

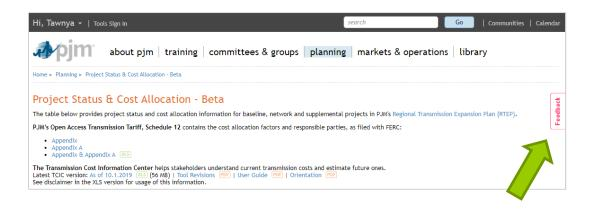
- Listing any related projects
- Linking to reliability analysis update TEAC and SSRTEP presentations
- Filtering by region, transmission owner, state, voltage, date and status
- Addition of state
- Searching by upgrade ID and description

Area	Action Required
Backbone Projects, Transmission	Update any systems that utilize
Construction Status and Cost Allocation	the existing XML files by June 30
pages	



Project Status & Cost Allocation Page Feedback

- Column widths too wide –
 June 25
- All projects unable to load at once – no plans to fix
- Date filter requires too many clicks – postponed



Missing Data

- XLS and XML files
 - Expected/Applicable rating Complete
 - Percent complete Complete
 - Revised description Complete
 - Dates
 - Initial TEAC Complete
 - Latest TEAC Complete
 - In-service & revised in service Complete
 - Projected in service Complete
 - Last updated Complete
- Web page
 - Supplemental & network projects driver July 1
 - Incorrect cost



Operational Data & Dispatch Rates Pages

- Operational Data and Dispatch Rates pages:
 - Updated with notice of retirement
 - Retired on July 31, 2020
- Feedback can be emailed to <u>techchangeforum@pjm.com</u>

Area	Action Required
Operational Data & Dispatch Rates Pages	Update any systems that scrape the page by July 31, 2020.

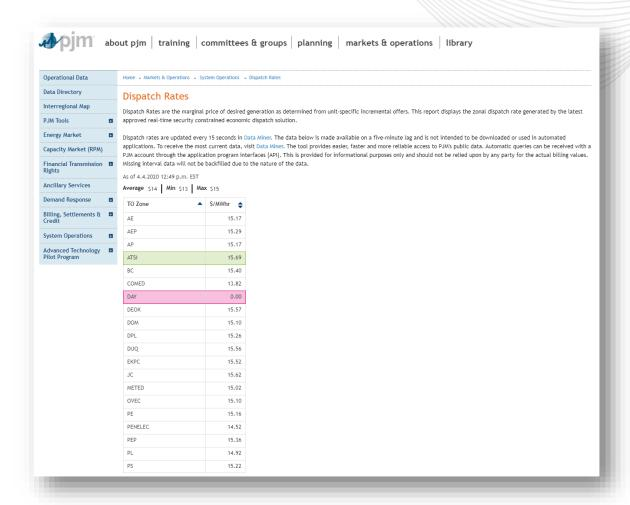


Operational Data in Data Miner & Data Viewer

	Data Viewer	Data Miner		
Unverified LMPs	At a Glance > <u>Locational</u> <u>Marginal Pricing</u>	Locational Marginal Pricing > Unverified Five Minute LMPs		
500 KV Bus Locational Marginal Prices (LMP)	At a Glance > <u>Locational</u> <u>Marginal Pricing</u>	Locational Marginal Pricing > Unverified Five Minute LMPs		
PJM Transfer Interface Information (MW)	Ties & Interfaces > Reactive Transfer Interface	System Information > <u>Transfer</u> <u>Interface Information</u>		
PJM Instantaneous Dispatch Rates	Dispatch Rate Values link on Dispatch Rate Lambda screen	System Information > Instantaneous Dispatch Rates		
PJM Instantaneous Load (MW)	At a Glance > <u>Load</u>	Load > <u>Instantaneous Load</u>		
Current PJM Transmission Limits	Under the Constraints link on the left side	System Information > <u>Transmission Limits</u>		



Dispatch Rates Page



- New Location
 Markets & Operations > System Operations
- New Features
 - Color indicator for maximum and minimum prices
 - Average, minimum and maximum prices for past 30 minutes
 - Mobile-friendly, easy to scan
- Frequency
 - Data Miner every 15 seconds
 - PJM.com every 5 minutes



Product Details



PJM's corporate website, www.pjm.com, is the interface for information and tools used by PJM and its members & stakeholders

Key Product Features

- Display Content and Data
- Meeting/Event/Training Registration, Secure Content Areas
- Manuals, Filings & Orders, Reports
- Real-Time Dashboards, Maps