# Transmission Expansion Advisory Committee –FirstEnergy (Penelec) Supplemental Projects

July 7, 2020

## Solution

Stakeholders must submit any comments within 10 days of this meeting in order to provide time necessary to consider these comments prior to the next phase of the M-3 process



Penelec Transmission Zone M-3 Process Hooversville #3 230/115 kV Transformer Replacement

Need Number: PN-2020-001

**Process Stage:** Solution Meeting 07/07/2020

**Previously Presented:** 

Need Meeting 05/12/2020

**Project Driver:** 

Equipment Material Condition, Performance and Risk

**Specific Assumption Reference:** 

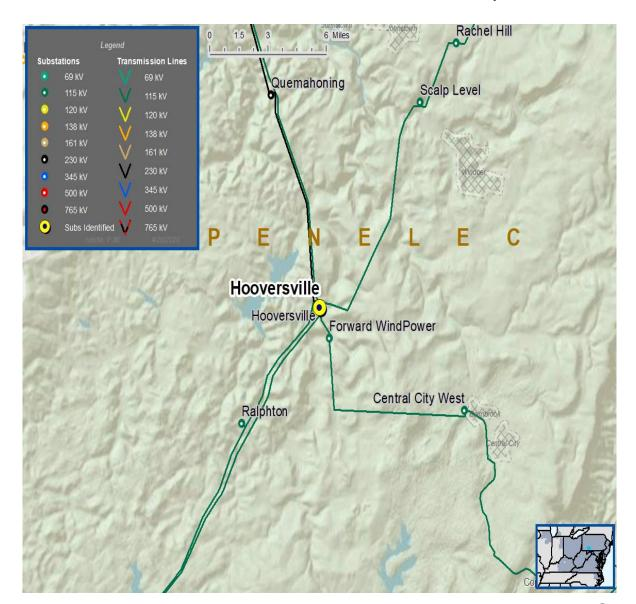
Substation Condition Rebuild/Replacement

**Problem Statement:** 

Hooversville #3 230/115 kV Transformer

- Transformer has increased failure probability due to:
  - Transformer is 43 years old.
  - Type "U" bushings
  - High level heating gases and moisture
  - Obsolete parts
  - Nitrogen and oil leaks

Transformer circuit rating is the existing transformer rating of 245/306 MVA (SN/SE).





### Penelec Transmission Zone M-3 Process Hooversville #3 230/115 kV Transformer Replacement

Need Number: PN-2020-001

**Process Stage:** Solution Meeting 07/07/2020

**Proposed Solution:** 

Replace Hooversville #3 230/115 kV Transformer

 Replace the #3 230/115 kV transformer and associated equipment with a 180/240/300 MVA transformer

#### **Transformer Rating:**

Hooversville #3 230/115 kV Transformer

Before Proposed Solution: 245 / 306 MVA (SN/SE)

After Proposed Solution (anticipated): 375 / 438 MVA (SN/SE)

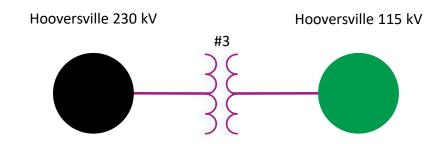
#### **Alternatives Considered:**

Maintain existing condition

**Estimated Project Cost:** \$4.2M

**Projected In-Service:** 12/10/2021

**Project Status:** Conceptual



Legend	
500 kV	
345 kV	
230 kV	
138 kV	
115 kV	
69 kV	
46 kV	
34.5 kV	
23 kV	
New	



Penelec Transmission Zone M-3 Process Erie West #1 345/115 kV Transformer Replacement

Need Number: PN-2020-002

**Process Stage:** Solution Meeting 07/07/2020

**Previously Presented:** 

Need Meeting 5/12/2020

**Project Driver:** 

Equipment Material Condition, Performance and Risk

**Specific Assumption Reference:** 

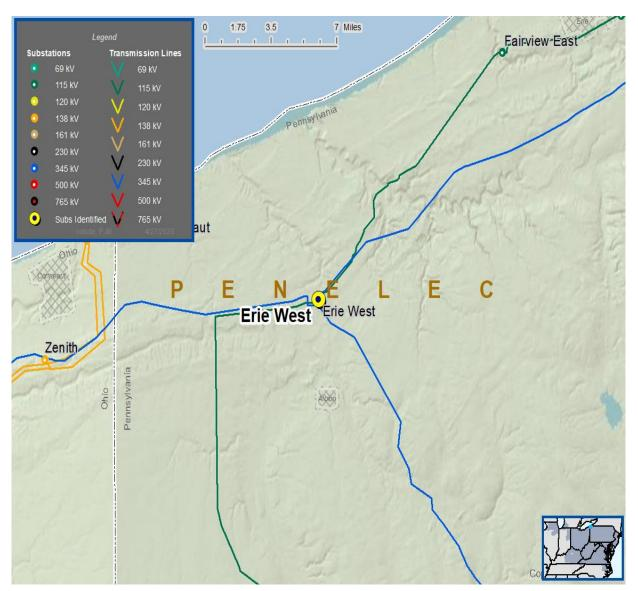
Substation Condition Rebuild/Replacement

**Problem Statement:** 

Erie West #1 345/115 kV Transformer

- Transformer has increased failure probability due to:
  - Transformer is 47 years old.
  - High level heating gases and moisture
  - HV bushings have significant deterioration
  - Obsolete parts
  - Nitrogen and oil leaks

Transformer circuit rating is the existing transformer rating of 266/333 MVA (SN/SE).





### Penelec Transmission Zone M-3 Process Erie West #1 345/115 kV Transformer Replacement

Need Number: PN-2020-002

**Process Stage:** Solutions Meeting 07/07/2020

**Proposed Solution:** 

Replace Erie West #1 345/115 kV Transformer

 Replace the #1 345/115 kV transformer and associated equipment with a 168/224 MVA transformer

#### **Transformer Rating:**

Erie West #1 345/115 kV Transformer

Before Proposed Solution: 266 / 333 MVA (SN/SE)

After Proposed Solution (anticipated): 280 / 341 MVA (SN/SE)

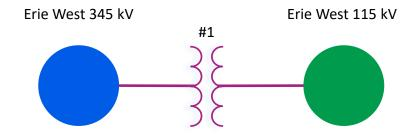
#### **Alternatives Considered:**

Maintain existing condition

Estimated Cost: \$3.3M

**Projected In-Service:** 12/31/2021

**Project Status:** Conceptual



Legend	
500 kV	
345 kV	
230 kV	
138 kV	
115 kV	
69 kV	
46 kV	
34.5 kV	
23 kV	
New	



Need Number: PN-2020-007

**Process Stage:** Solution Meeting 07/07/2020

**Previously Presented:** 

Need Meeting 05/12/2020

**Project Driver:** 

Equipment Material Condition, Performance and Risk

**Specific Assumption Reference:** 

Substation Condition Rebuild/Replacement

System Performance Projects Global Factors

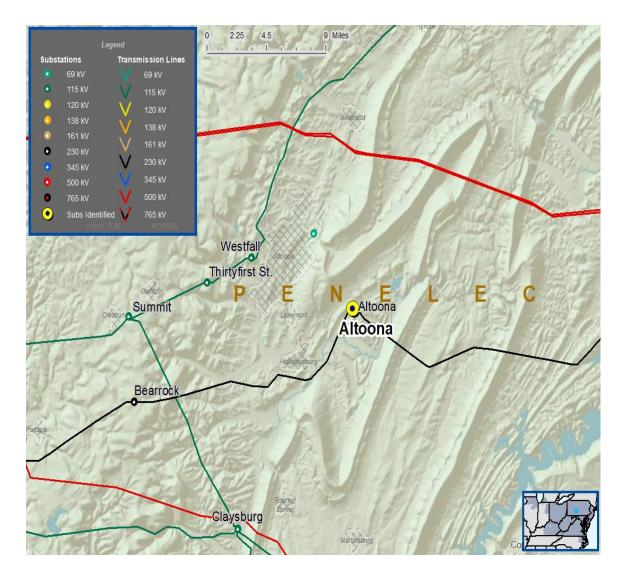
**Problem Statement:** 

Altoona #1 230-46 kV Transformer

- Transformer has increased failure probability due to:
  - Transformer is 55 years old
  - Poor oil quality in LTC
  - Nitrogen leaks in tank
  - Bushing H3 oil leaks

Transformer circuit rating is 89/97 MVA (SN/SE) and the existing transformer rating is 90/97 MVA (SN/SE). (substation conductor)

## Penelec Transmission Zone M-3 Process Altoona #1 230-46 kV Transformer Replacement





### Penelec Transmission Zone M-3 Process Altoona #1 230-46 kV Transformer Replacement

Need Number: PN-2020-007

**Process Stage:** Solution Meeting 07/07/2020

**Proposed Solution:** 

Replace Altoona #1 230-46 kV Transformer

 Replace the #1 230-46 kV transformer and associated equipment with a 60/80/100 MVA transformer

#### **Transformer Rating:**

Altoona #1 230-46 kV Transformer

Before Proposed Solution: 89 / 97 MVA (SN/SE)

After Proposed Solution (anticipated): 120 / 129 MVA (SN/SE)

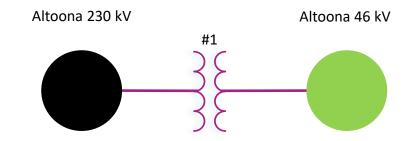
#### **Alternatives Considered:**

Maintain existing condition

**Estimated Project Cost:** \$3.5M

**Projected In-Service:** 06/01/2022

**Project Status:** Conceptual



Legend	
500 kV	
345 kV	
230 kV	
138 kV	
115 kV	
69 kV	
46 kV	
34.5 kV	
23 kV	
New	



Need Number: PN-2020-008

**Process Stage:** Solution Meeting 07/07/2020

**Previously Presented:** 

Need Meeting 05/12/2020

**Project Driver:** 

Equipment Material Condition, Performance and Risk

**Specific Assumption Reference:** 

Substation Condition Rebuild/Replacement

System Performance Projects Global Factors

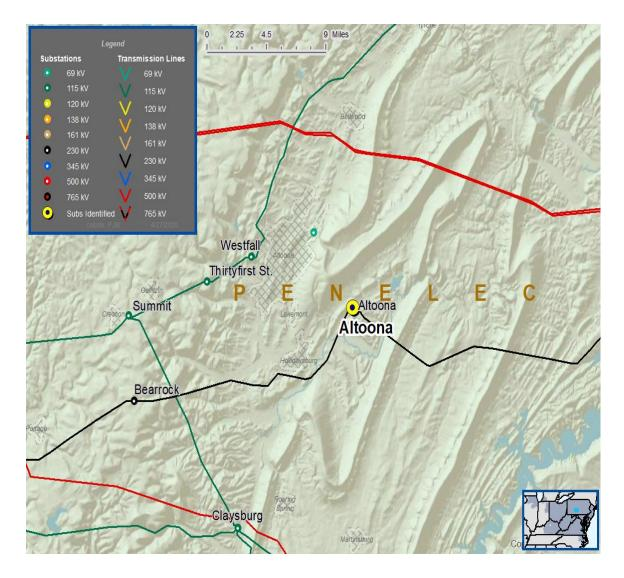
**Problem Statement:** 

Altoona #2 230-46 kV Transformer

- Transformer has increased failure probability due to:
  - Transformer is 47 years old
  - Nitrogen leak in tank
  - LTC oil leak
  - · Pump flanges are leaking
  - SCADA alarms are not functional

Transformer circuit rating is 89/97 MVA (SN/SE) and the existing transformer rating is 91/97 MVA (SN/SE). (substation conductor)

## Penelec Transmission Zone M-3 Process Altoona #2 230-46 kV Transformer Replacement





### Penelec Transmission Zone M-3 Process Altoona #2 230-46 kV Transformer Replacement

Need Number: PN-2020-008

**Process Stage:** Solution Meeting 07/07/2020

**Proposed Solution:** 

Replace Altoona #2 Transformer 230-46 kV Unit

 Replace the #2 230-46 kV transformer and associated equipment with a 60/80/100 MVA transformer

#### **Transformer Rating:**

Altoona #2 230-46 kV Transformer

Before Proposed Solution: 89 / 97 MVA (SN/SE)

After Proposed Solution (anticipated): 120 / 129 MVA (SN/SE)

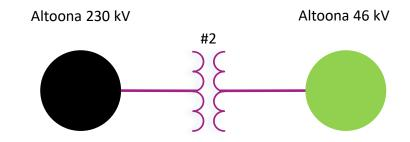
#### **Alternatives Considered:**

Maintain existing condition

**Estimated Project Cost:** \$3.6M

**Projected In-Service:** 12/31/2022

**Project Status:** Conceptual



Legend		
500 kV		
345 kV		
230 kV		
138 kV		
115 kV		
69 kV		
46 kV		
34.5 kV		
23 kV		
New		

## Questions?



# Appendix

## High level M-3 Meeting Schedule

Assumptions	Activity	Timing
	Posting of TO Assumptions Meeting information	20 days before Assumptions Meeting
	Stakeholder comments	10 days after Assumptions Meeting
		-····
Needs	Activity	Timing
	TOs and Stakeholders Post Needs Meeting slides	10 days before Needs Meeting
	Stakeholder comments	10 days after Needs Meeting
Solutions	Activity	Timing
	TOs and Stakeholders Post Solutions Meeting slides	10 days before Solutions Meeting
	Stakeholder comments	10 days after Solutions Meeting
Submission of	Activity	Timing
Supplemental	Do No Harm (DNH) analysis for selected solution	Prior to posting selected solution
Projects & Local	Post selected solution(s)	Following completion of DNH analysis
Plan	Stakeholder comments	10 days prior to Local Plan Submission for integration into RTEP
	Local Plan submitted to PJM for integration into RTEP	Following review and consideration of comments received after posting of selected solutions

## **Revision History**

6/25/2020 – V1 – Original version posted to pjm.com