

2018 Project Statistics

Transmission Expansion Advisory Committee February 7, 2019

PJM TEAC – 2/7/2019 PJM©2019



Each slide summarizes the estimated costs for projects presented at the TEAC or Sub-regional TEAC meetings.

- Costs are provided by the Designated Entity or Transmission Owners. Cost estimation methods may vary by company. Estimated costs in this document may include cost caps or cost containment even though it isn't specifically noted
- Cost estimates may change over time as new information is known and incorporated into the estimate by the project sponsor, this document reflects the current estimates that are provided to PJM
- A single cost is provided for each project identifier, without any additional breakdown (for example, cost by state)



Note: this slide shows costs presented to the PJM Board in 2018. Title is updated to reflect this.

2018 Baseline Projects Presented to PJM Board

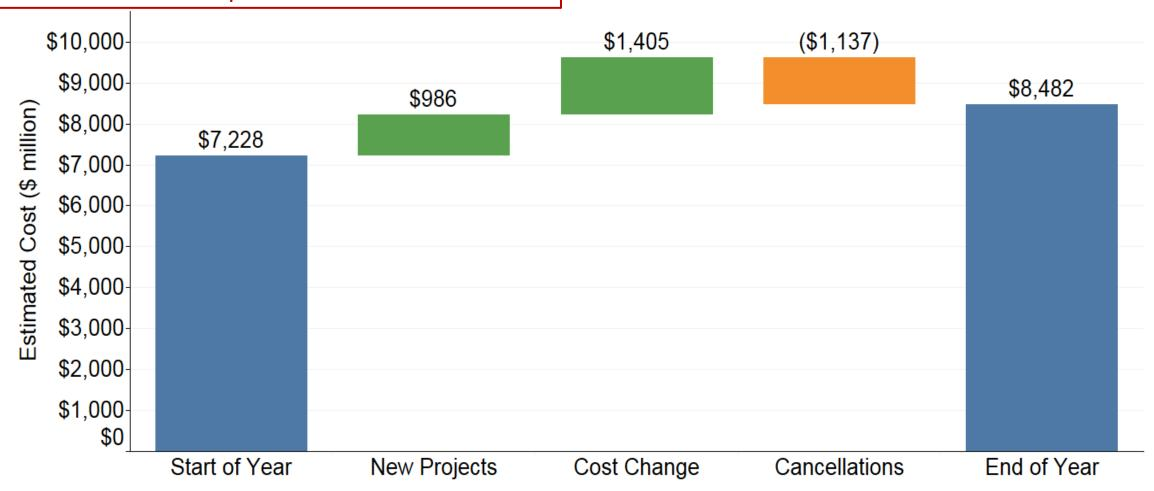




2018 Generation and Merchant Network Upgrade Projects

Presented to PJM Board

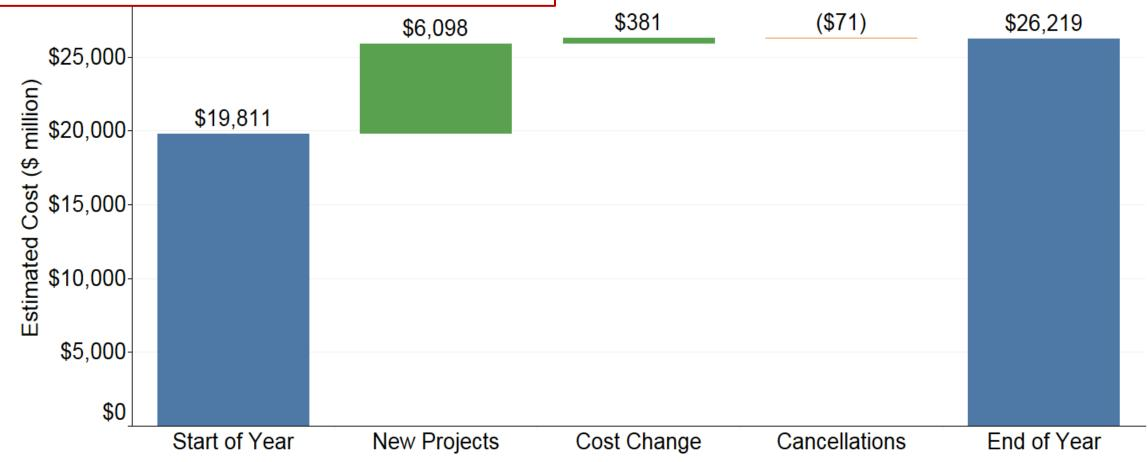
Note: this slide shows costs presented to the PJM Board in 2018. Title is updated to reflect this.





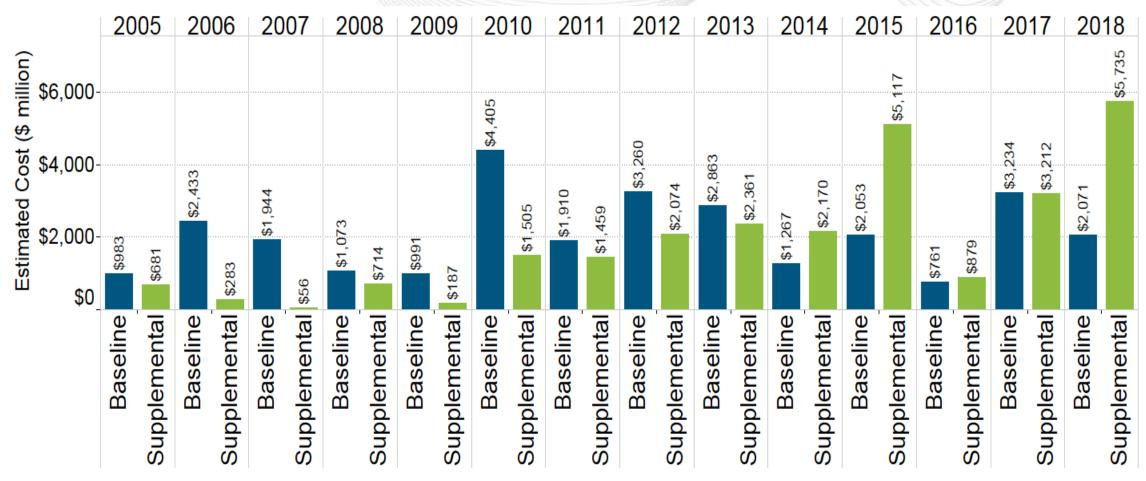
2018 Supplemental Projects Presented to PJM Board

Note: this slide shows costs presented to the PJM Board in 2018. Title is updated to reflect this.



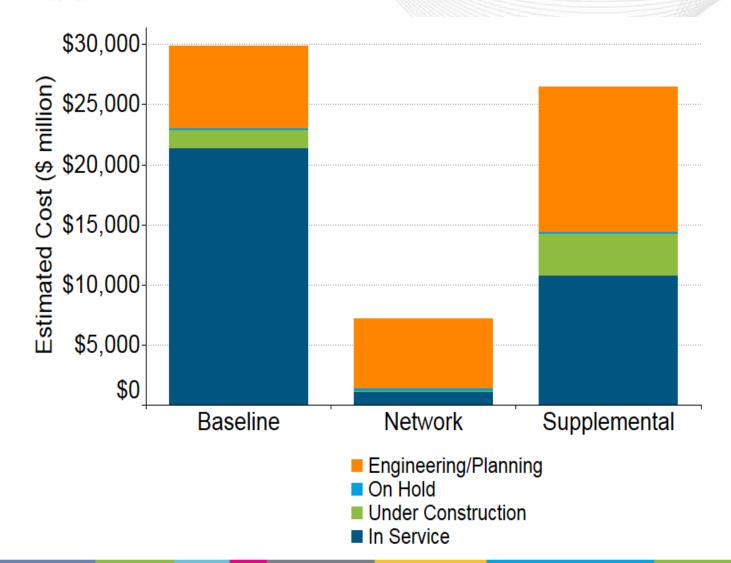


New Baseline and Supplemental Projects by Year



- Baseline
- Supplemental





	Baseline	Network	Supplemental
Engineering/Planning	\$6,926	\$5,800	\$12,037
On Hold	\$162	\$208	\$155
Under Construction	\$1,494	\$36	\$3,541
In Service	\$21,307	\$1,133	\$10,707
Grand Total	\$29,889	\$7,177	\$26,440

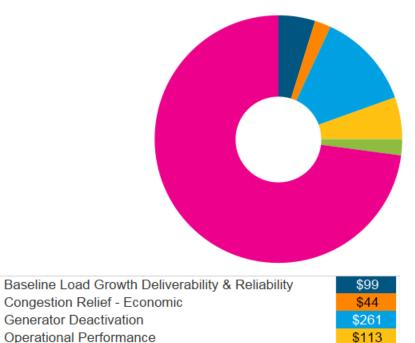


Short Circuit

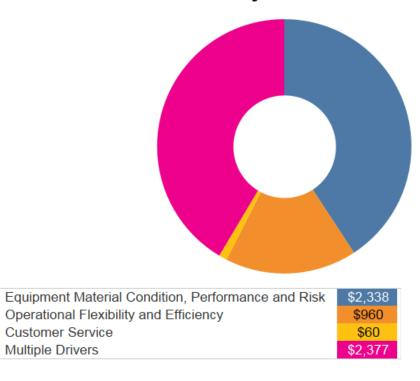
TO Criteria Violation

New Projects in 2018 Project Drivers

Estimated Cost of Baseline Projects Approved by PJM Board



Estimated Cost of Supplemental Projects Presented by TOs to the TEAC



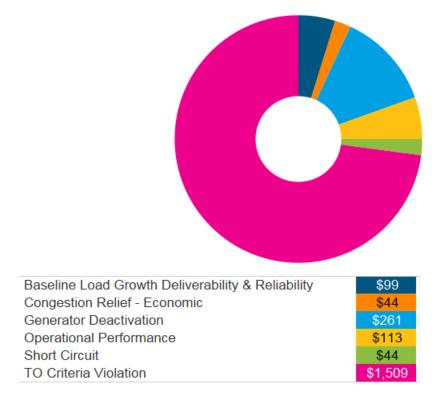
Note: updated drivers originally categorized as "Null" or "Not Specified" or "Other"

\$44

\$1,509

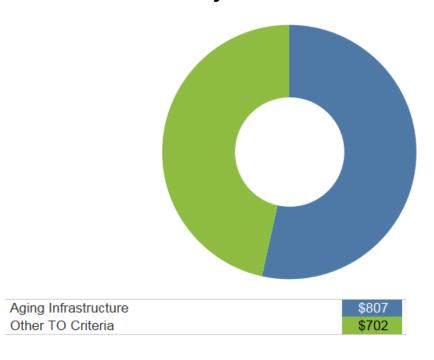


Estimated Cost of Baseline Projects Approved by PJM Board



New Projects in 2018 Baseline Project Drivers

Estimated Cost of Baselines Projects Driven by TO Criteria Violations

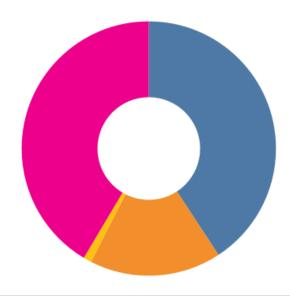


Note: updated drivers originally categorized as "Not Specified"



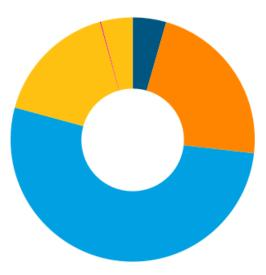
New Projects in 2018 Supplemental Project Drivers

Estimated Cost of Supplemental Projects Presented by TOs to the TEAC



Equipment Material Condition, Performance and Risk
Operational Flexibility and Efficiency
Customer Service
Multiple Drivers
\$2,338
\$2,338
\$60
\$60

Estimated Cost of Supplemental Projects with Multiple Drivers



Equipment Material Condition, Performance and Risk / Customer Service	\$105
Equipment Material Condition, Performance and Risk / Infrastructure Resilience	\$532
Equipment Material Condition, Performance and Risk / Infrastructure Resilience / Customer Service	\$0
Equipment Material Condition, Performance and Risk / Operational Flexibility and Efficiency	\$1,246
Equipment Material Condition, Performance and Risk / Operational Flexibility and Efficiency / Cust	\$391
Equipment Material Condition, Performance and Risk / Operational Flexibility and Efficiency / Infra	\$3
Operational Flexibility and Efficiency / Customer Service	\$99

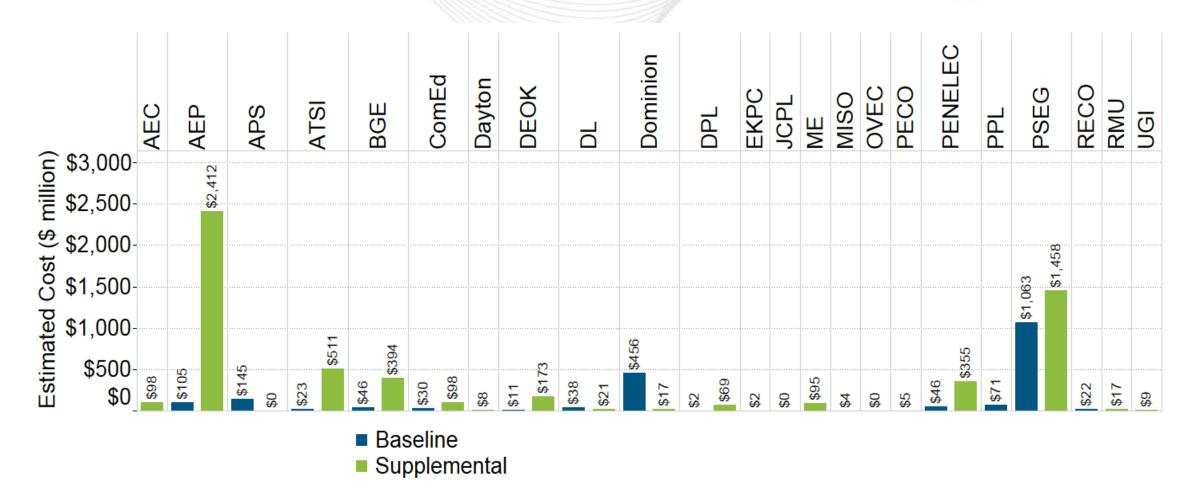
Note: updated drivers originally categorized as "Null" or "Other"



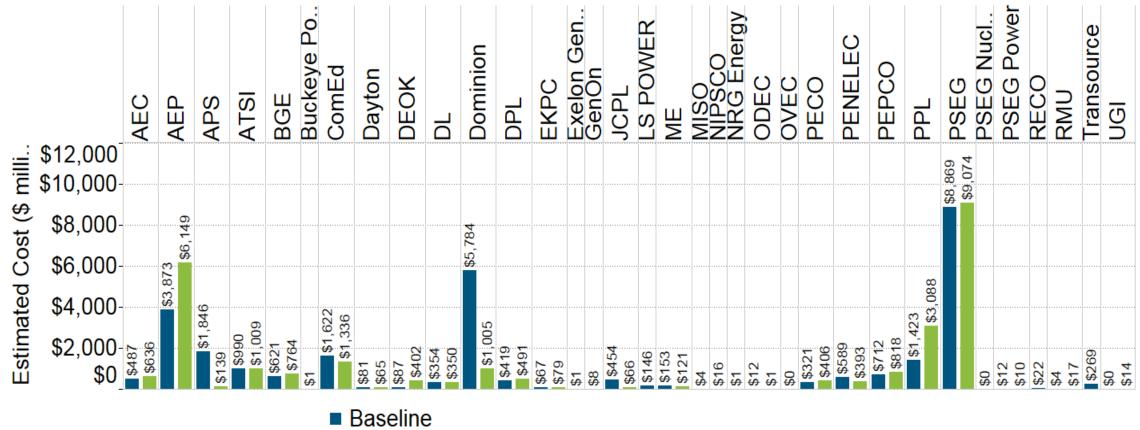
Baseline Project Driver Type



Distribution of New Baseline and Supplemental Projects Approved by the PJM Board (baseline) or Presented (supplemental) in 2018



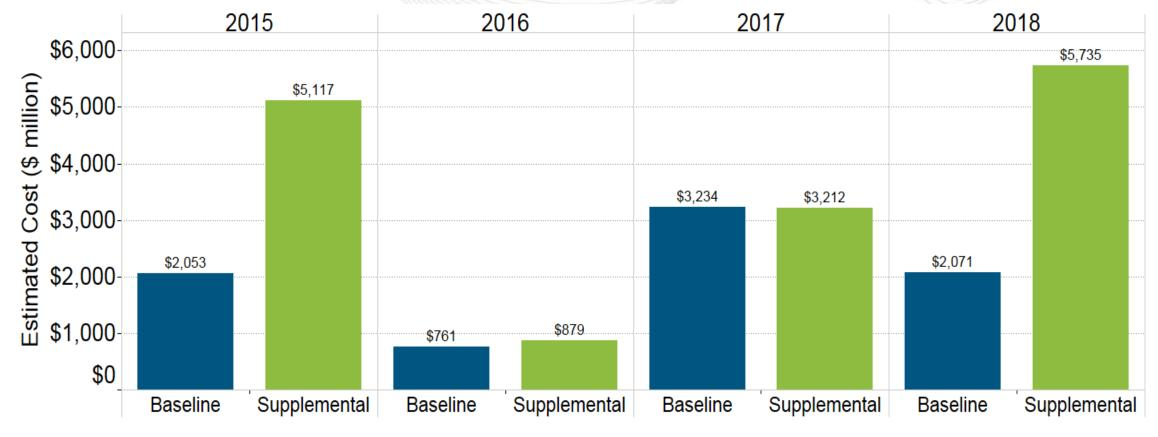
Distribution of New Baseline and Supplemental Projects Approved by the PJM Board (baseline) or Presented (supplemental) since 2005



Supplemental



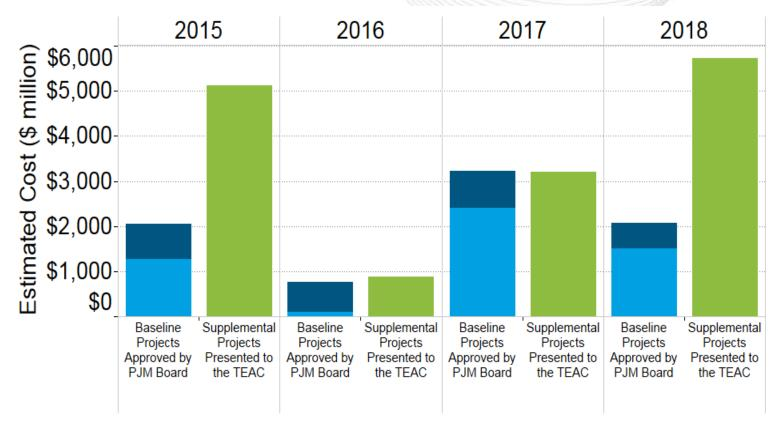
Baseline and Supplemental Projects by Year



- Baseline Projects Approved by PJM Board
- Supplemental Projects Presented to the TEAC



Baseline and Supplemental Projects by Year

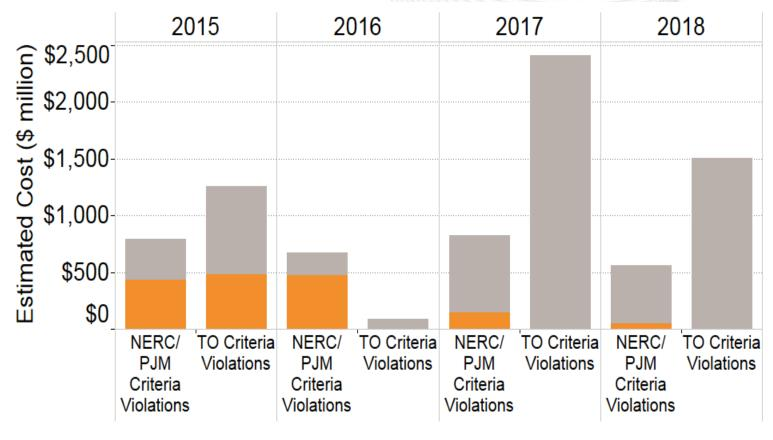


	Baseline		Supplemental	
	NERC/PJM Criteria Violations	TO Criteria Violations	Supplemental Projects	
2015	\$791	\$1,261	\$5,117	
2016	\$670	\$91	\$879	
2017	\$824	\$2,410	\$3,212	
2018	\$561	\$1,509	\$5,735	

- NERC/PJM Criteria Violations
- TO Criteria Violations
- Supplemental Projects



Baseline Projects by Year

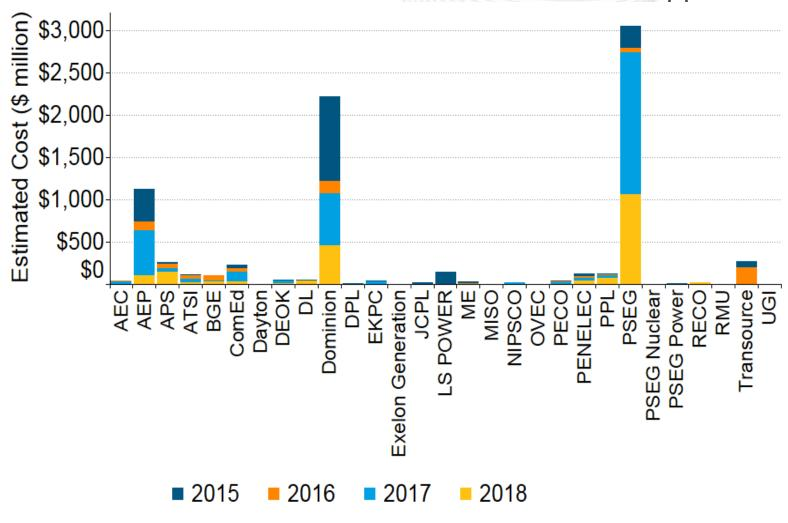


	Eligible for Competitive Window	Not Eligible for Competitive Window
2015	\$912	\$1,140
2016	\$471	\$290
2017	\$142	\$3,092
2018	\$ 50	\$2,020

- Not Eligible for Competitive Window
- Eligible for Competitive Window



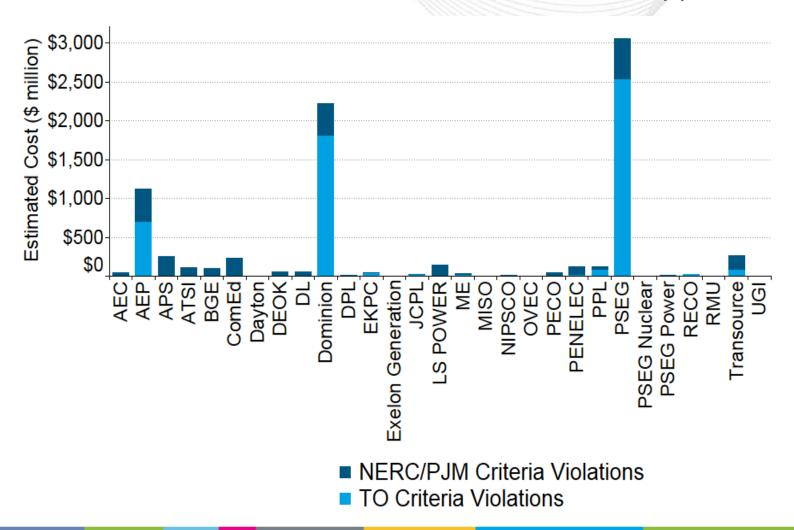
Baseline Projects by Designated Entity Approved by PJM Board 2015-2018



	2015	2016	2017	2018
AEC		\$1	\$37	
AEP	\$381	\$114	\$526	\$105
APS	\$15	\$60	\$38	\$145
ATSI	\$12	\$45	\$35	\$23
BGE		\$53	\$1	\$46
ComEd	\$40	\$39	\$116	\$30
Dayton			\$1	
DEOK	\$7		\$37	\$11
DL	\$13			\$38
Dominion	\$998	\$148	\$621	\$456
DPL	\$4		\$3	\$2
EKPC	\$ 5	\$1	\$38	\$2
Exelon Generation			\$1	
JCPL	\$23	\$1	\$0	\$0
LS POWER	\$146			
ME	\$21	\$3	\$6	
MISO				\$4
NIPSCO			\$16	
OVEC				\$0
PECO	\$12	\$12	\$14	\$ 5
PENELEC	\$30	\$15	\$31	\$46
PPL	\$ 5	\$14	\$33	\$71
PSEG	\$260	\$56	\$1,679	\$1,063
PSEG Nuclear	\$0			
PSEG Power	\$ 9			
RECO				\$22
RMU		\$4		
Transource	\$72	\$197		
UGI		\$ 0		



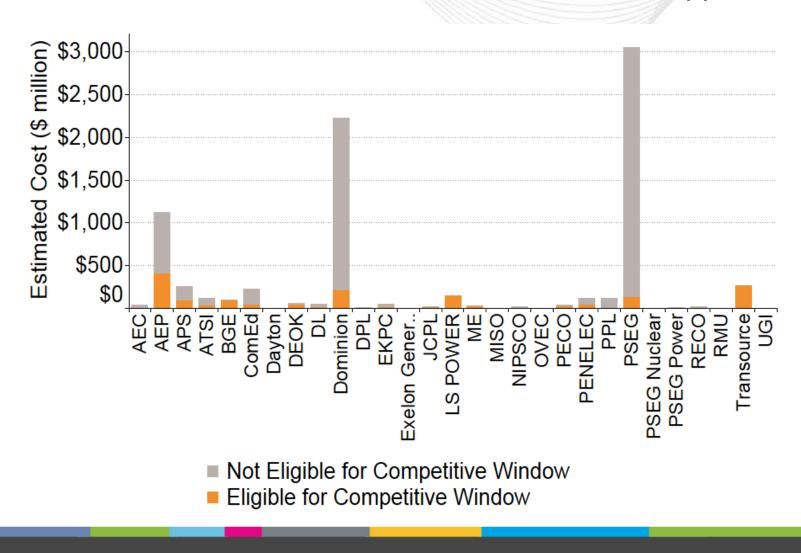
Baseline Projects by Designated Entity Approved by PJM Board 2015 - 2018



	NERC/PJM	TO Criteria
	Criteria Violatio	Violations
AEC	\$39	
AEP	\$428	\$698
APS	\$257	\$1
ATSI	\$115	
BGE	\$99	
ComEd	\$226	
Dayton	\$1	
DEOK	\$56	
DL	\$51	
Dominion	\$423	\$1,800
DPL	\$9	
EKPC	\$5	\$40
Exelon Genera		
JCPL	\$3	\$21
LS POWER	\$146	
ME	\$24	\$6
MISO	\$4	
NIPSCO	\$16	
OVEC	\$0	
PECO	\$43	
PENELEC	\$113	\$9
PPL	\$44	\$79
PSEG	\$534	\$2,525
PSEG Nuclear	\$0	
PSEG Power	\$9	
RECO		\$22
RMU	\$4	
Transource	\$197	\$72
UGI	\$0	



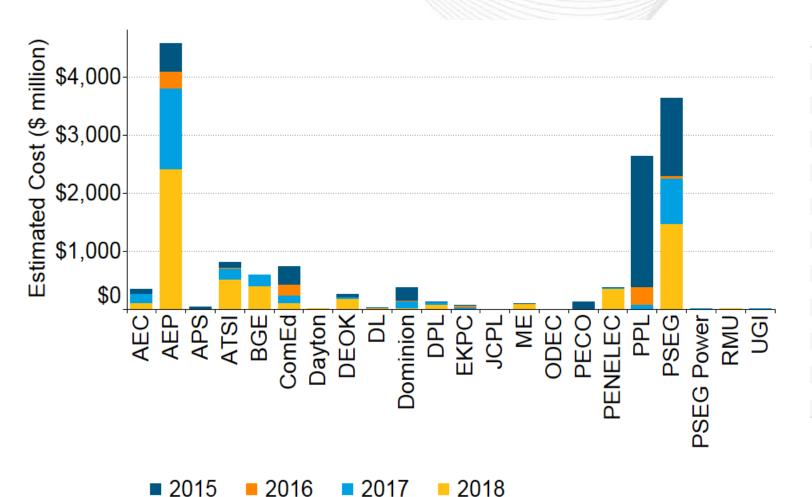
Baseline Projects by Designated Entity Approved by PJM Board 2015-2018



	Eligible for Competitive Window	Competitive Window
AEC		\$39
AEP	\$402	\$724
APS	\$87	\$171
ATSI	\$33	\$82
BGE	\$93	\$6
ComEd	\$43	\$183
Dayton		\$1
DEOK	\$40	\$16
DL	\$11	\$40
Dominion	\$203	\$2,020
DPL	\$4	\$5
EKPC	\$6	\$39
Exelon Generation		\$1
JCPL	\$23	\$1
LS POWER	\$146	
ME	\$1 5	\$15
MISO		\$4
NIPSCO		\$16
OVEC		\$0
PECO	\$23	\$20
PENELEC	\$40	\$81
PPL	\$4	\$119
PSEG	\$132	\$2,927
PSEG Nuclear	\$0	
PSEG Power		\$9
RECO		\$22
RMU		\$4
Transource	\$269	
UGI		\$0



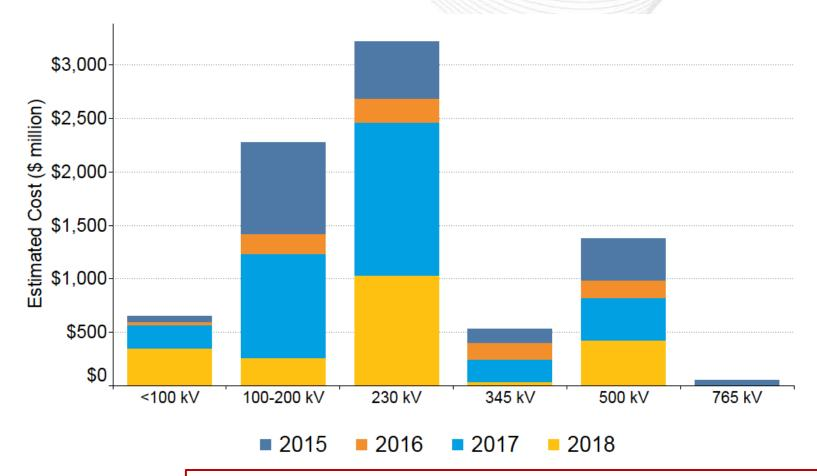
Supplemental Projects by Transmission Owner Presented to the TEAC/Sub-regional TEAC Meetings in 2015-2018



	2015	2016	2017	2018
AEC	\$97		\$157	\$98
AEP	\$493	\$295	\$1,386	\$2,412
APS	\$40	\$1		\$0
ATSI	\$102	\$3	\$193	\$511
BGE			\$207	\$394
ComEd	\$317	\$186	\$137	\$98
Dayton				\$8
DEOK	\$53		\$33	\$173
DL	\$11		\$4	\$21
Dominion	\$235	\$ 6	\$124	\$17
DPL	\$17		\$46	\$69
EKPC	\$10	\$33	\$35	
JCPL	\$0			
ME	\$4			\$95
ODEC	\$1			
PECO	\$135		\$1	
PENELEC	\$1	\$0	\$21	\$355
PPL	\$2,262	\$306	\$70	
PSEG	\$1,340	\$49	\$788	\$1,458
PSEG Power			\$10	
RMU				\$17
UGI			\$0	\$ 9



Baseline Projects by Voltage Approved by PJM Board 2015-2018

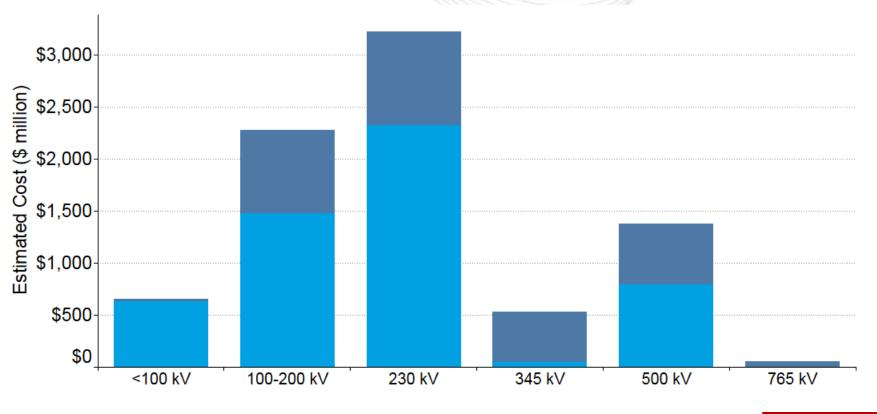


	2015	2016	2017	2018
<100 kV	\$65	\$25	\$219	\$345
100-200 kV	\$860	\$186	\$979	\$253
230 kV	\$543	\$223	\$1,431	\$1,026
345 kV	\$135	\$161	\$208	\$29
500 kV	\$399	\$165	\$398	\$418
765 kV	\$52			

Note: updated voltage categorized as "Not Specified" previously



Baseline Projects by Voltage Approved by PJM Board 2015-2018



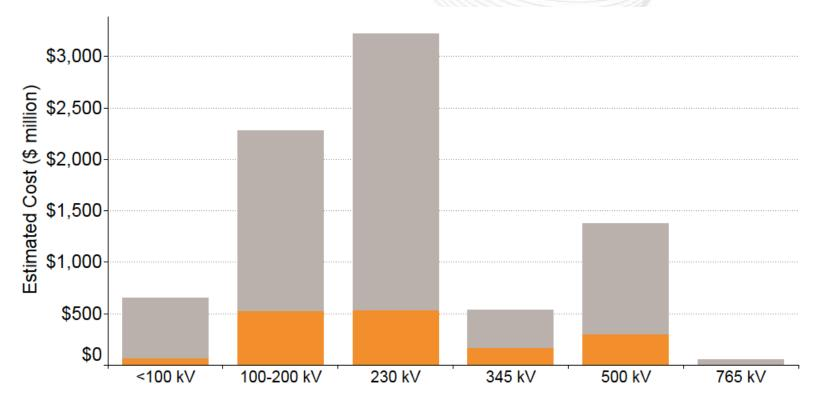
	NERC/ PJM Criteria Violations	TO Criteria Violations
<100 kV	\$25	\$630
100-200 kV	\$799	\$1,478
230 kV	\$898	\$2,325
345 kV	\$490	\$43
500 kV	\$583	\$796
765 kV	\$52	

- NERC/PJM Criteria Violations
- TO Criteria Violations

Note: updated voltage categorized as "Not Specified" previously



Baseline Projects by Voltage Approved by PJM Board 2015-2018



	Eligible for Competitive Window	Not Eligible for Competitive Window
<100 kV	\$63	\$591
100-200 kV	\$518	\$1,759
230 kV	\$532	\$2,690
345 kV	\$164	\$369
500 kV	\$297	\$1,082
765 kV	\$1	\$51

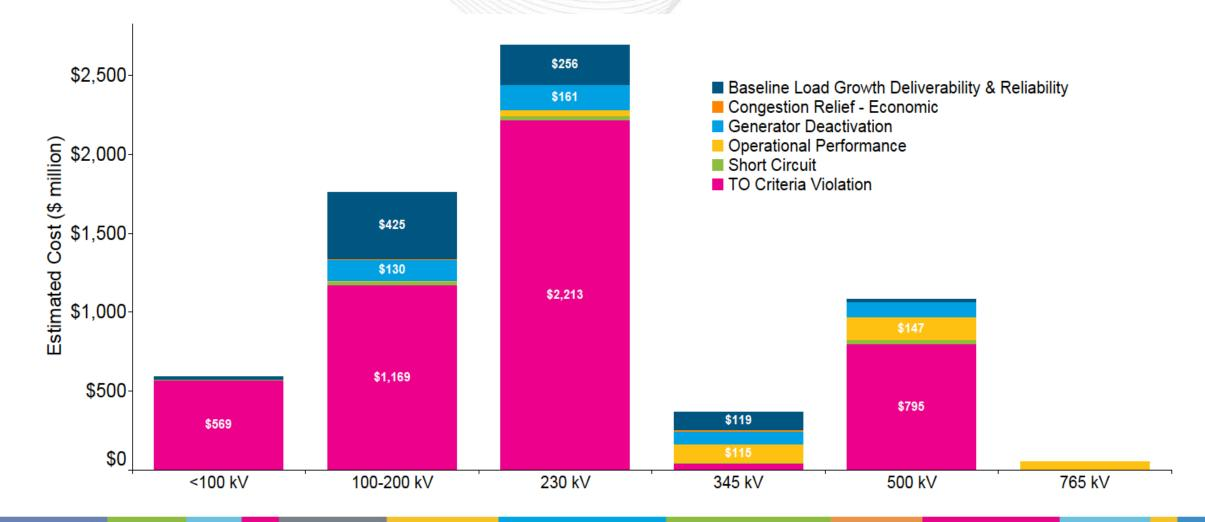
■ Not Eligible for Competitive Window

■ Eligible for Competitive Window

Note: updated voltage categorized as "Not Specified" previously

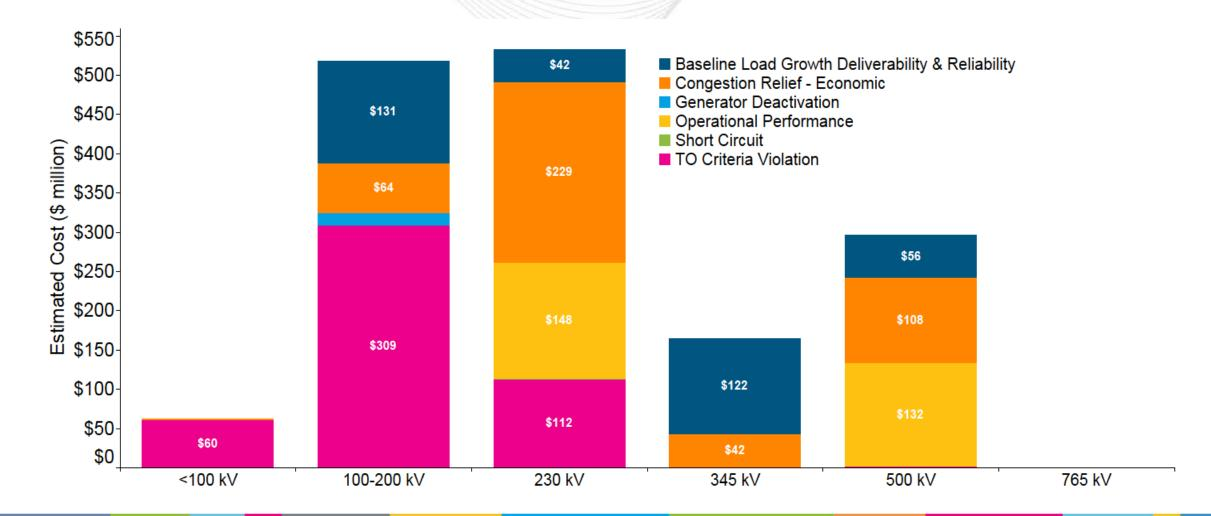


Baseline Projects Not Eligible for Competitive Window Approved by PJM Board 2015-2018



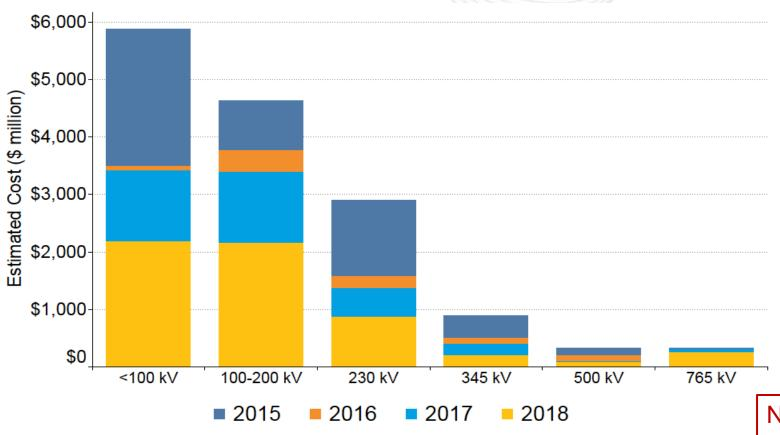


Baseline Projects Eligible for Competitive Window Approved by PJM Board 2015-2018





Supplemental Projects by Voltage Presented to the TEAC/Sub-regional TEAC Meetings in 2015-2018



	2015	2016	2017	2018
<100 kV	\$2,386	\$81	\$1,234	\$2,174
100-200 kV	\$863	\$381	\$1,232	\$2,152
230 kV	\$1,331	\$206	\$490	\$873
345 kV	\$388	\$105	\$204	\$196
500 kV	\$130	\$105	\$3	\$85
765 kV	\$19		\$50	\$255

Note: updated voltage categorized as "Not Specified" previously

PJM TEAC – 2/7/2019 26 PJM©2019



- V1 01/07/2019 Original Slides Posted
- V2 02/01/2019 Updated Slides Posted