

# **NERC Lessons Learned**

Donnie Bielak Manager, Reliability Engineering





### Transient Induced Misoperation: Approach I



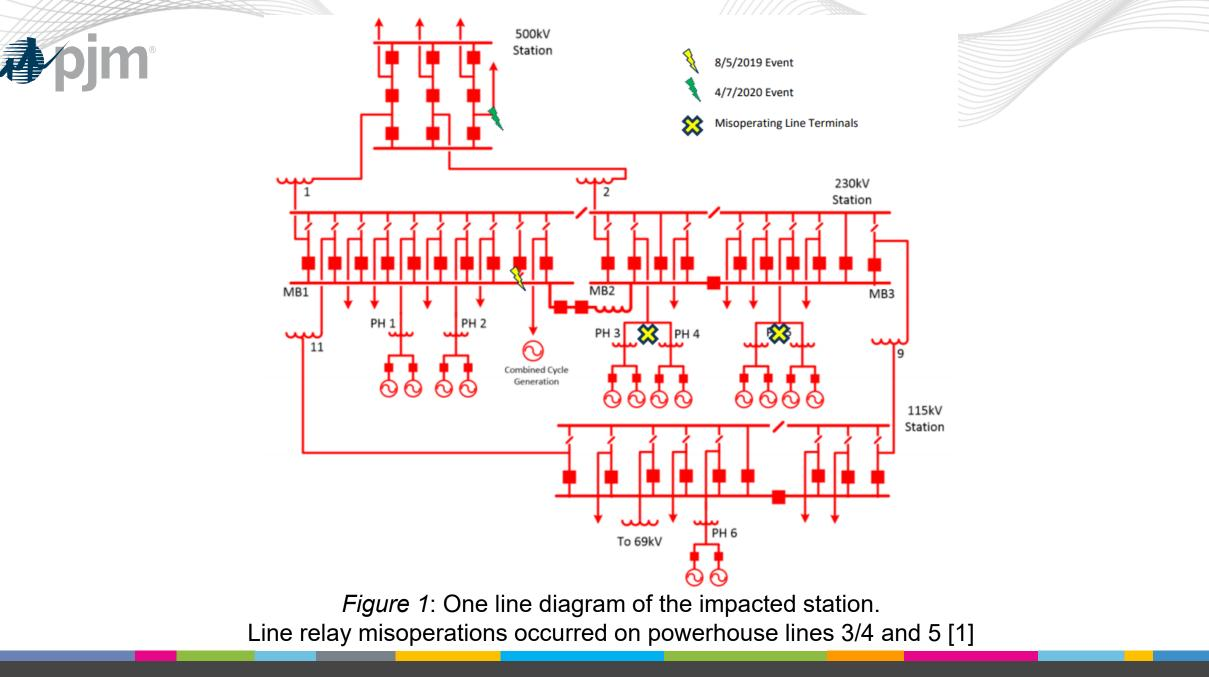
Control Circuit Transient Misoperation of Microprocessor Relay

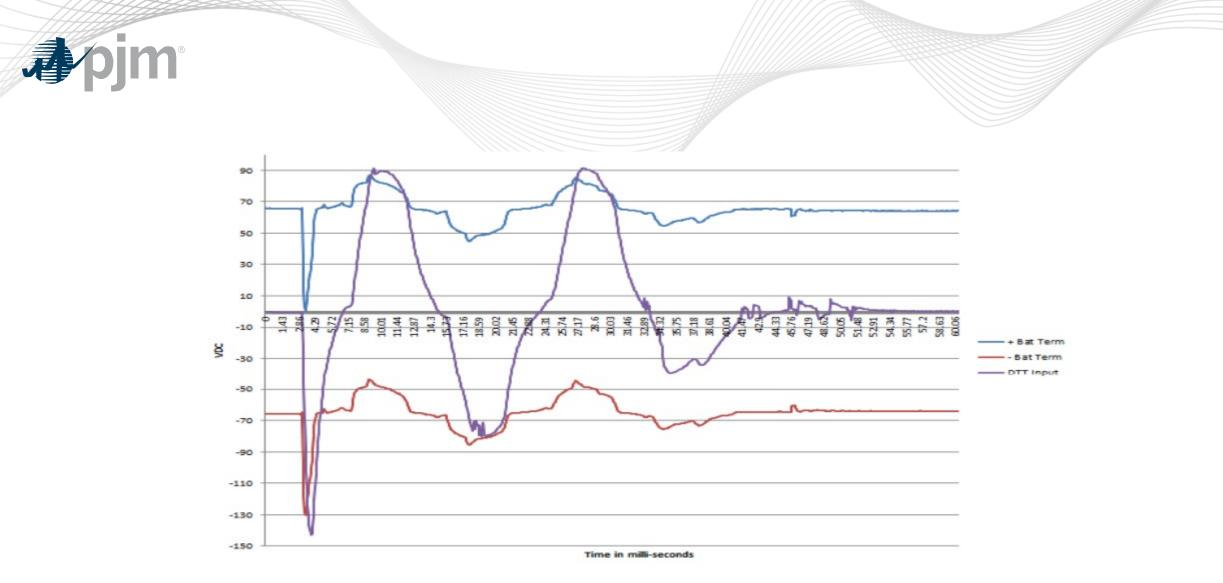




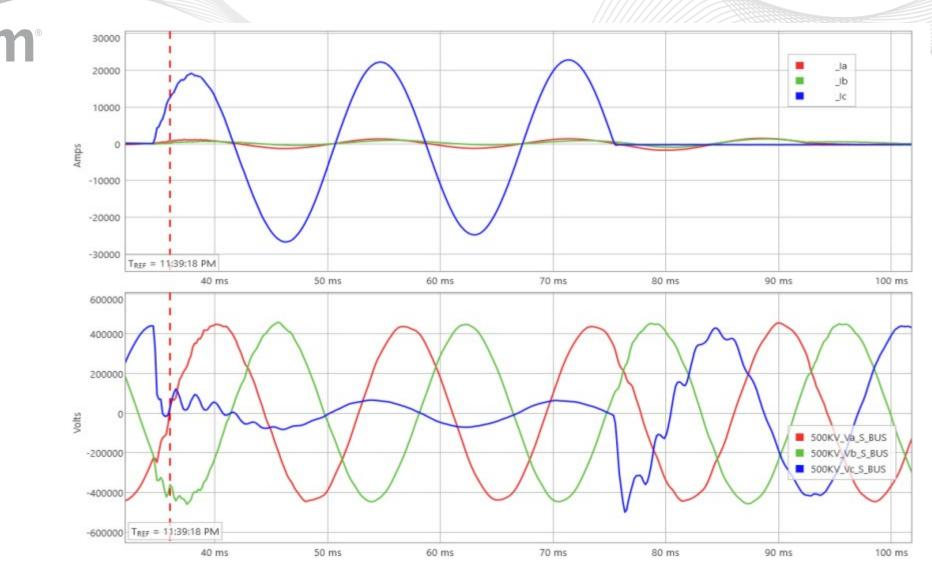


- 2019:
  - Voltage transients from 230 kV bus fault initiated protective relay inputs to a hydroelectric dam
  - Created multiple powerhouse line misoperations and tripping
    221 MW generation
  - $-47 \text{ k}\Omega$  resistor was added on all line relays to dampen fault
  - 15 kHz continuous recorder was installed to monitor relay input
- 2020:
  - Single phase fault on 500 kV line
  - Misoperation of same 2 powerhouse lines tripped 315 MW





*Figure 2*: 15 kHz continuous recorder data measuring relay supply voltage (Blue and Red) and the DTT input voltage across the installed resistor (Purple) [1]



*Figure 3*: Event from digital fault recorder, located at the substation adjacent to the powerhouse, showing line current (top) and bus voltage (bottom) during the 2020 500 kV line fault [1]



**Corrective Actions** 

- Issues at powerhouse began after the addition of a second 1,300 MVA 500/230/34.5 kV autotransformer in 2016
- Root Cause: result of high ground current present at the powerhouse during high magnitude ground faults
- Change to a more effective 23 k $\Omega$  resistor
- Current Transformer grounds were checked and tested to rule out coupling between CT and DTT control circuit during faults
- Install relay-to-relay communication from GSU protection to alternate powerhouse line relay
- Powerhouse relay protection replaced with microprocessor relays




- Resistors have been added and monitoring equipment has been installed
- Situations like this happens when various generations of equipment and designs are combined together at a single site
- Reduce cabling connected to single input
- Increase burden of microprocessor relay input
- Evaluate system before installing relays or equipment





### Transient Induced Misoperation: Approach II



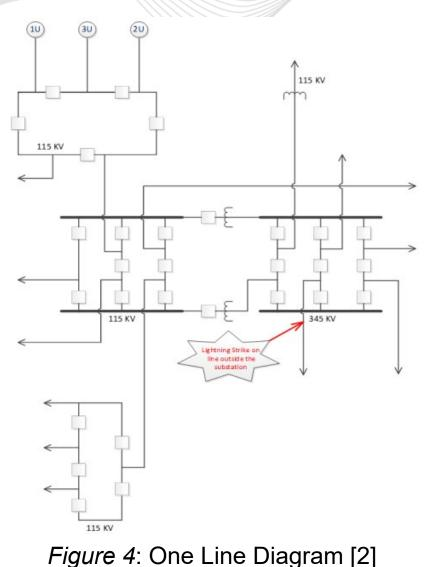
Loss of Protection during Severe Lighting Event

February 25, 2021

#### **Problem Statement**

# Lightning strike induced fault of 345 kV transmission line

- System 1 and 2 protection groups
  shut down
- Neither system cleared the fault
- Terminated 345/115/13.8 kV substation
- Fault continued over 1.5 seconds
- Protection at remote terminal tripped







- Fault was not cleared by System 1 or 2 as they were rebooting simultaneously, 14 remote terminals cleared the fault
- System 1
  - Directional Comparison Blocking via power line carrier
  - Line operated via DBC communication assisted elements in 4.5 cycles
- System 2
  - Line Current Differential via optical ground wire
  - Did not operate due to the loss of communication with powered off relay



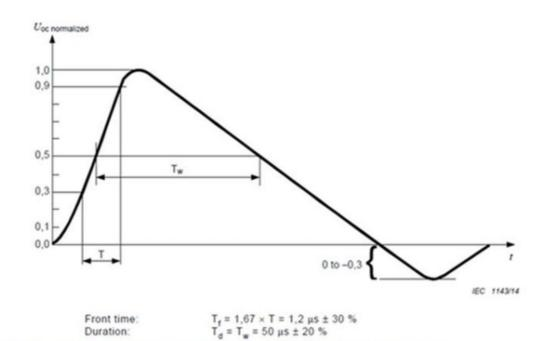


- No SOL violations or security issues occurred
- Event added stressed conditions that could have resulted to IROL violation
- Microscopic damage to circuit board in System 1
- No damage in System 2 relay
- Equipment in the station incurred damage
- Both systems relays were sent in for testing



# **J**pjm

- System 2 testing subjected 4.0 kV surge
- Ground potential difference exceeded the surge withstanding capability of the relay, resulting in a reboot
- System 1 did not withstand surge, no reboot



NOTE The value 1,67 is the reciprocal of the difference between the 0,9 and 0,3 thresholds.

*Figure 5*: IEEE Surge Withstand [2]





- Protection system owner must consider the surge withstand rating of the equipment being installed
- Protective relay systems, when exposed to surges beyond their specified criteria, may not operate as intended or fail as expected
- As substations are modified, cabling should be upgraded to comply with latest design



References

[1] Transient Induced Misoperation: Approach I (Control Circuit Transient Misoperation of Microprocessor Relay)

https://www.nerc.com/pa/rrm/ea/Lessons Learned Document Library/LL20210203\_Transient\_Induced\_Misoperation\_Approach\_I.pdf

[2] Transient Induced Misoperation: Approach II (Loss of Protection during Severe Lightning Event)

https://www.nerc.com/pa/rrm/ea/Lessons Learned Document Library/LL20210204\_Transient\_Induced\_Misoperation\_Approach\_II.pdf





# Presenter: Donnie Bielak, donnie.bielak@pjm.com

#### SME: Donnie Bielak, donnie.bielak@pjm.com

# **NERC Lessons Learned**

Member Hotline (610) 666 – 8980 (866) 400 – 8980 custsvc@pjm.com