

# Administrative Rate Review

Jim Snow Director, Budgeting and Analysis Market Implementation Committee May 13, 2021





### In 2016

PJM filed a revised stated-rate schedule that increased the Schedule 9 rates and provided an escalation of 2.5 percent each year, beginning in 2019, until the composite rate is \$0.41/MWh.



A few factors are highlighting the need to review PJM's rates:



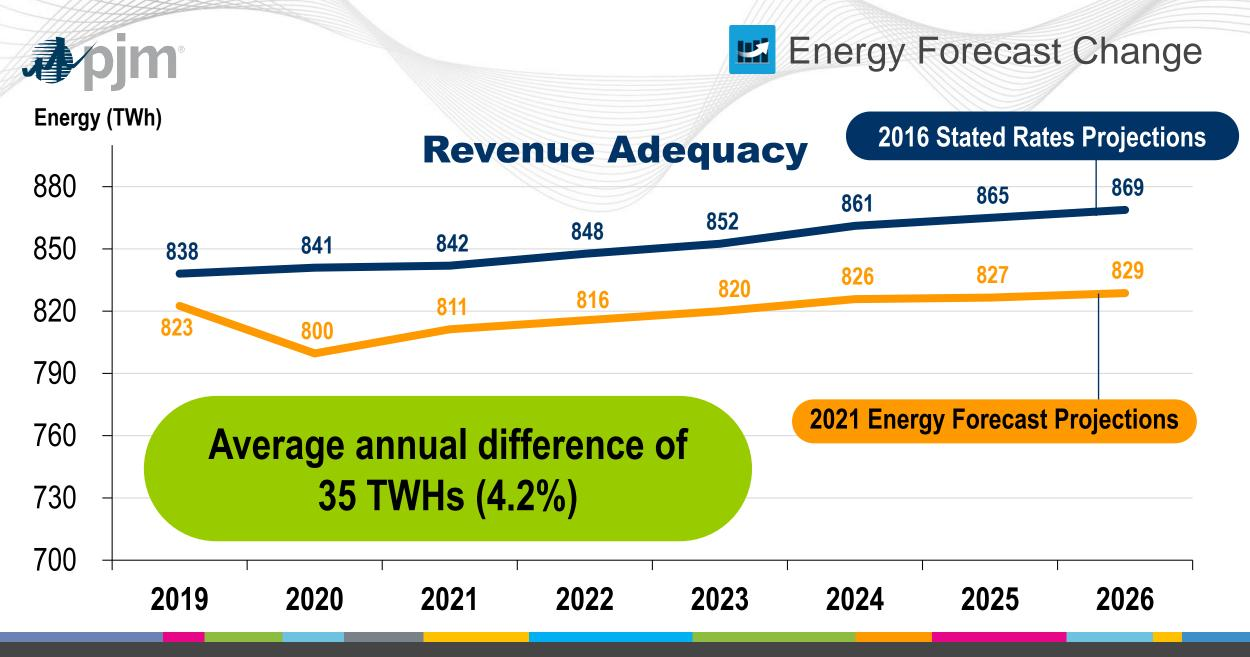
Energy Forecast Change

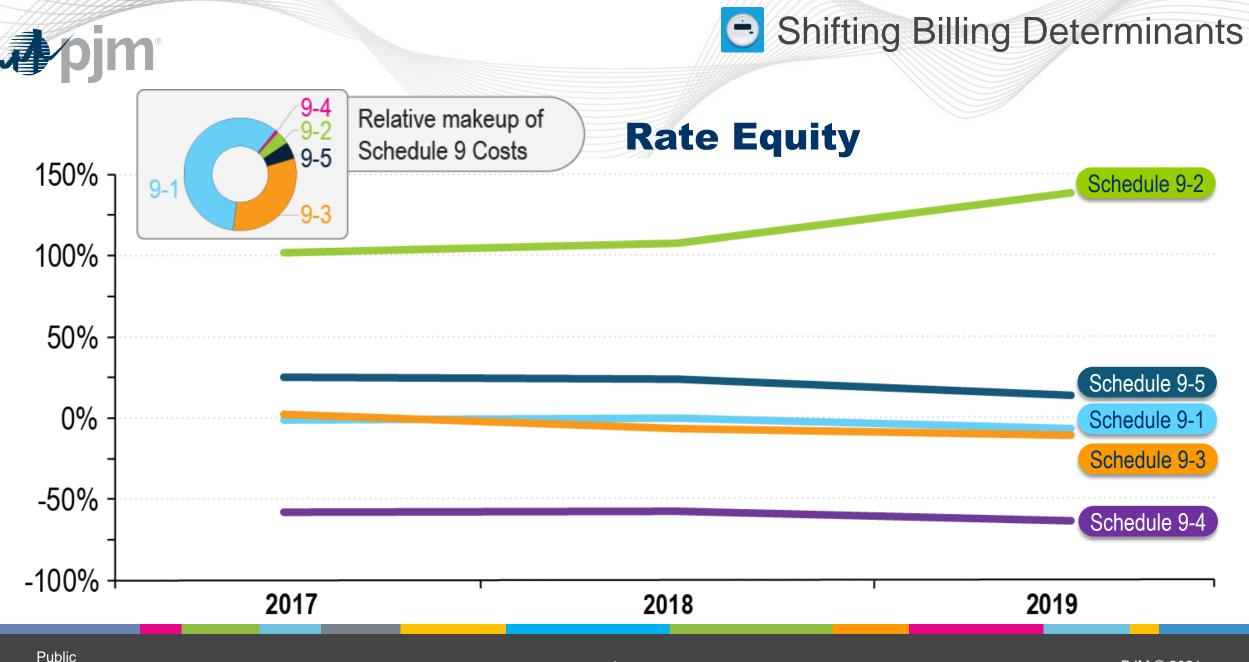


Cost of Service Review



Billing Determinant Shifts

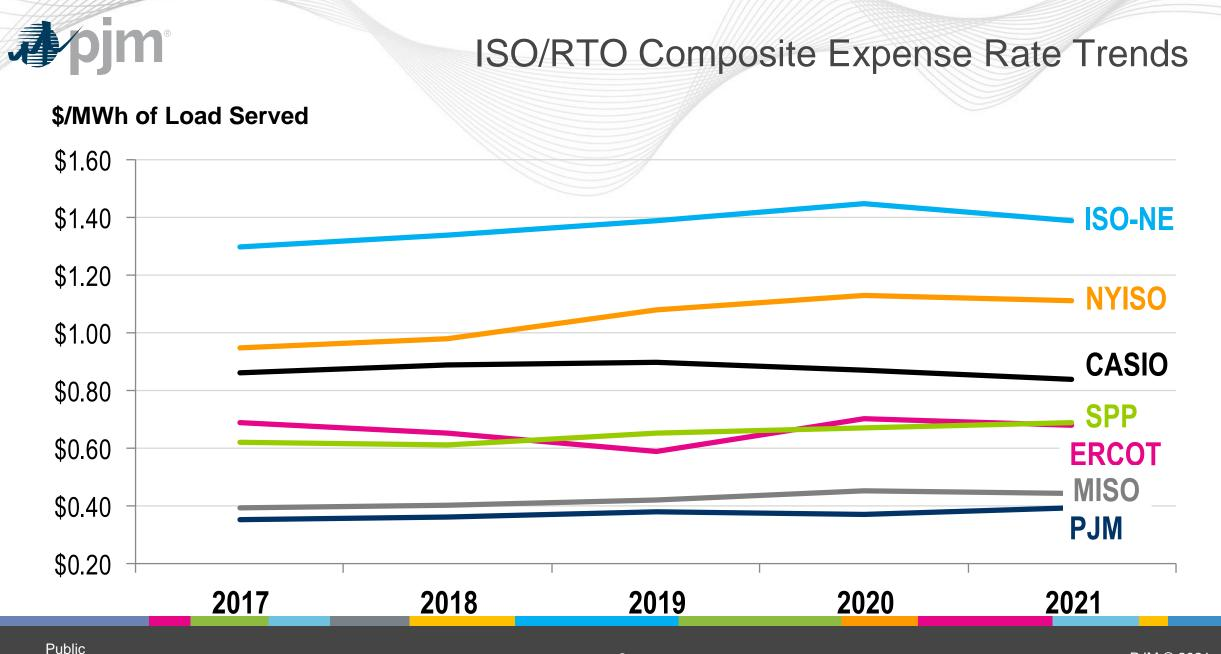


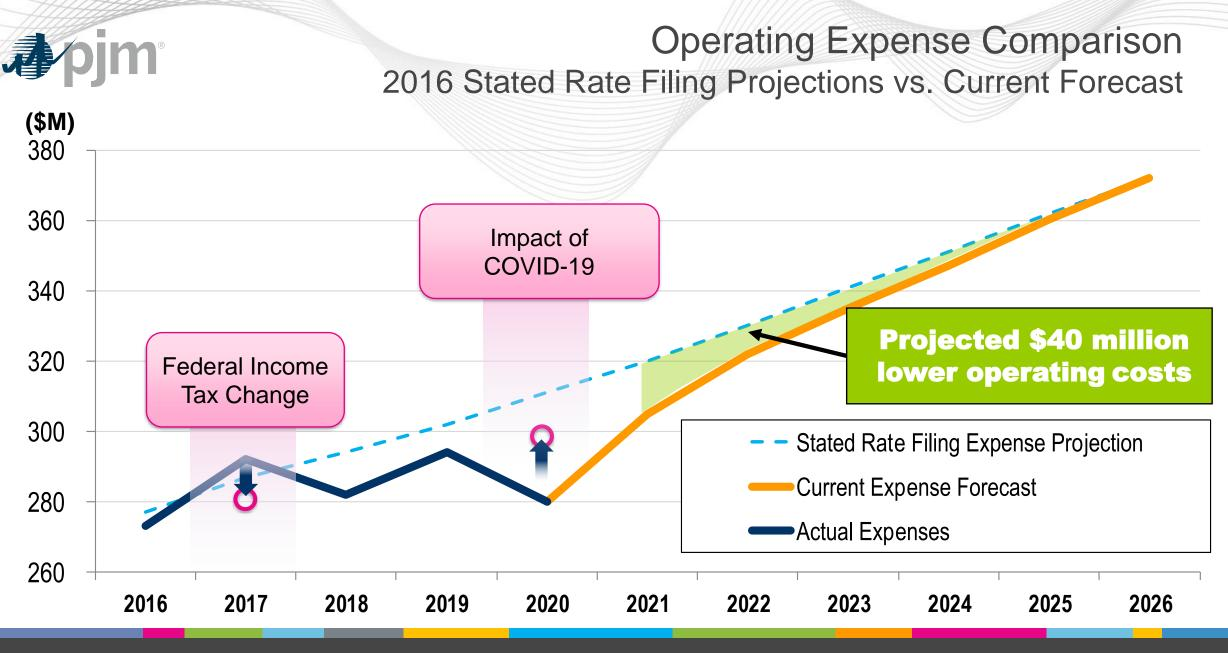




#### **Rate Review Process**

January 2021 Finance Committee	<b>Februa</b> Finance C		March 2021 Finance Committee	May 2021 Finance Committee	
Cost Assignment Based on historical data and staff interviews, assign PJM costs to its service schedules and derive cost assignment percentages to be applied in future years	Rates Schedules	Rate Design Assess most suitable rate structure— stated rate, formula rate, or reconciling rate	Proposal presented to Finance Committee	Revenue RequirementDefine a Test Year (2021) and assign PJM's budgeted cost of service to its service rate schedulesPSI ProposalPSI cost recovery proposal	





7



## **Finance Committee composition**

2 elected representatives from each PJM member sector

- 3 year terms
- Sector terms staggered
- Represent interests of respective sectors

2 PJM Board Members (non voting)


1 PJM representative (non voting) – Chairperson of Committee

#### Serves in an advisory capacity to the PJM Board



### PJM Finance Committee Protocol – Planning Process

- Annual Budget Process
  - Revenue, Operating Expenses, Capital Projects, Deferred Regulatory Liability, etc.
  - Preliminary Budget (August)
  - Proposed Budget (September)
- Long-range projections
  - Revenue, Operating Expenses, Capital expenditures, etc.

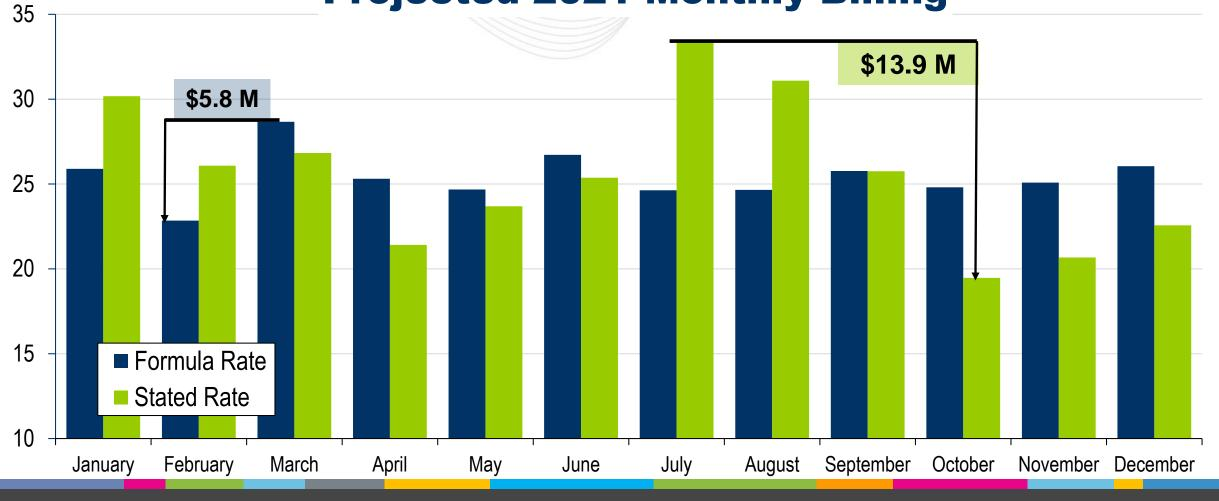


- PJM Finance Committee Member Representative Budget Recommendation (September)
- PJM Board of Managers (September/October)

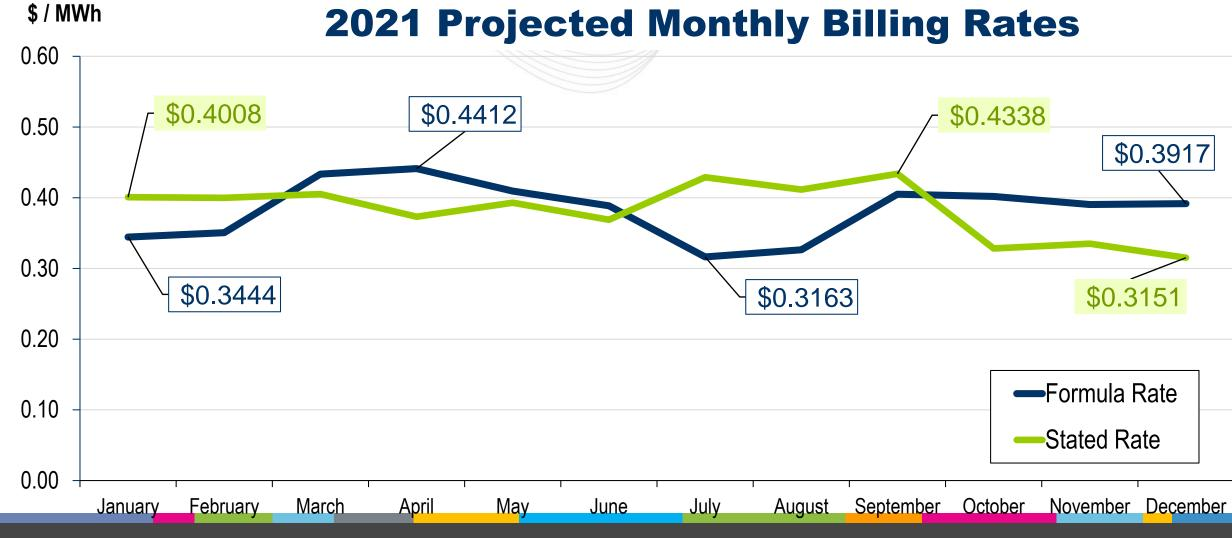


#### Formula vs Stated Rate Monthly Billing

#### **Projected 2021 Monthly Billing**











#### PJM's Schedule 9 Administrative Rates

Move to Formula Rate

Factor in 2021 cost of service study assignment results

Consolidate Schedules 9-3 and 9-4

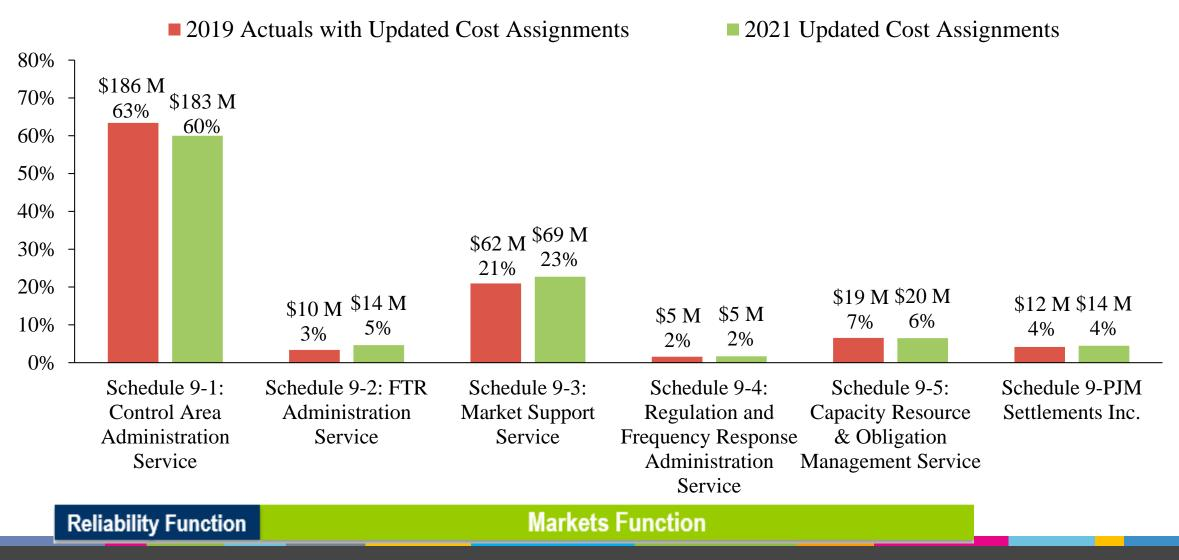
Recover PSI costs via a per invoice issued basis

- Utilize current determinants for rate schedules
- Maintain PJM Finance Committee Protocol

- Keep annual membership costs at current levels
- Schedules 9 and 10 pass through rates remain unchanged



#### **Current Versus Updated Cost Assignments**





#### PJM Settlements Billing – Proposal

PJM Settlements,	<ul> <li>Align cost recovery with costs to provide service</li> </ul>
Inc. (9-PSI) Proposal	<ul> <li>Recover costs via a per invoice issued basis</li> </ul>
	Formula rate billed monthly on an actual cost basis

2021 PSI Budget	Number of Invoices*	Projected Annual Charge
\$13,660,918	176,000	\$5,000

\*2019, 2020, and 2021 average number of monthly and weekly invoices



#### 2021 Formula Rate vs. Stated Rate

						11111		
	SCH-9-1	SCH-9-2a	SCH-9-2b	SCH-9-3a	SCH-9-3b	SCH-9-4	SCH-9-5	SCH-9-PSI
Formula Rate	\$0.2260	\$0.0016	\$0.0008	\$0.0340	\$0.0761	\$0.5585	\$0.1479	\$77.61
Formula Rate Revenue	\$183.3M	\$7.0M	\$7.0M	\$66.2M	\$3.2M	\$5.1 <b>M</b>	\$19.8M	\$13.7M
Stated Rate*	\$0.2116	\$0.0023	\$0.0014	\$0.0429**	\$0.0519	\$0.3035	\$0.1010	\$0.0070**
Stated Rate Revenue	\$171.7 <b>M</b>	\$10.5M	\$11.6M	\$83.5M	\$2.2M	\$2.8M	\$13.5M	\$13.7 <b>M</b>
Rate Deltas	\$0.0144	(\$0.0007)	(\$0.0006)	(\$0.0159)	\$0.0242	\$0.2550	\$0.0469	
Revenue Deltas	\$11.6M	(\$3.5M)	(\$4.6M)	(\$17.3M)	\$1.0M	\$2.3M	\$6.3M	

\*Stated Rate values reflect net impact of projected refunds

\*\*Schedule 9-3a State Rate value is net of projected 9-PSI rate



#### PJM Administrative Rate Review Timeline

#### Rate Structure and Rate Level Governance

2020		>		2021			
Q3	Q4	Q1		Q2			Q3
Discuss drivers necessitating review	De	velopment of options		Finance Committee recommendationMembers Committee endorsementBoard of Managers approval		FERC filing & approval request	
<ul> <li>Stated-rate history</li> <li>Rate analysis review</li> <li>Rate structure and level governance review plan</li> </ul>	<ul> <li>Members' rate objectives</li> <li>2017–2030 cost drivers</li> </ul>	<ul> <li>Cost of Service Study</li> <li>Rate Schedules Review</li> <li>Cost projections</li> </ul>	Options <ul> <li>Develop</li> <li>Recommendation</li> </ul>	<ul> <li>Finalize Recom</li> <li>First read on pro</li> <li>Recommendation</li> <li>Endorsement volume</li> </ul>	ospective rate opt on letter ote request		Target effective date
PJM Staff	PJM	Staff & Finance	Committee	Finance Committee	& Member Repre	esentatives	PJM Staff
Public							





#### SME/Presenter: Jim Snow, james.snow@pjm.com

#### **Administrative Rate Review**

Member Hotline (610) 666 – 8980 (866) 400 – 8980 custsvc@pjm.com